Adult social care performance

25 February 2015

Page 50

Adult social care The context

We provided adult social care services to over

13,000 people in 2013-14

Sheffield has the highest proportion of people over

65

compared to other big cities in England

We must make

£11.4m

worth of savings from Better Health & Wellbeing budgets in 2014-15

8,043 people's needs were assessed by our staff in 2013-14

We still want to keep improving... our vision is of

independent, safe and well communities

that are

treated with fairness and dignity

Adult social care Our performance

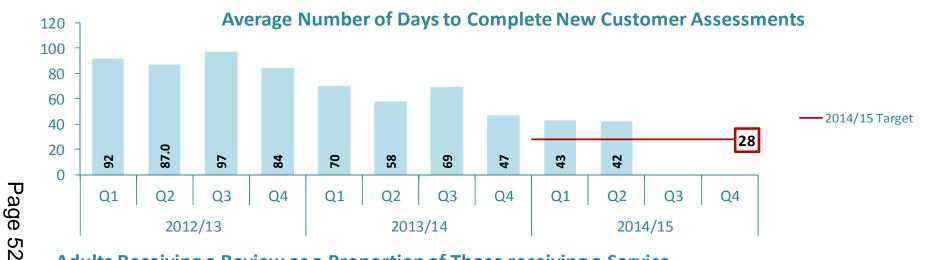
- We work with the other 14 councils in the region to benchmark, support and challenge and to share good practice
- We benchmark on 18 indicators in 2013-14 we improved on 11 of these from the previous year
- We rank in the region's top 3 on 4 indicators but in the bottom 3 on 7 indicators
- For more information on our performance, our annual report is here...

www.sheffield.gov.uk/caresupport/policy/local-account.html

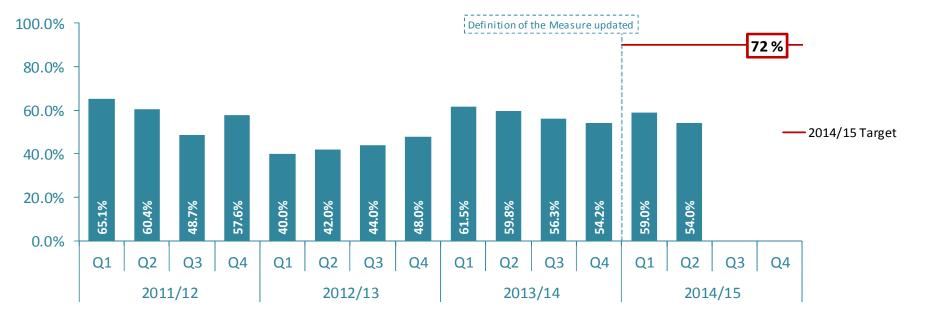


Adult social care Assessment and review

Assessments were taking a long time to complete and there was a backlog of reviews. What we have done...



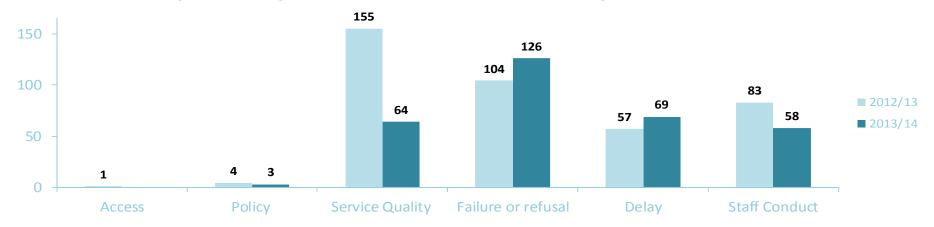
Adults Receiving a Review as a Proportion of Those receiving a Service



We were taking a long time to respond to complaints. What we have done...



The number of complaints received in 2012/13 and 2013/14, by subject Note that each separate complaint can include more than one subject



Adult social care Safeguarding

Our safeguarding system had a backlog of cases. What we have done...

Safeguarding Adults Referral Process

Safeguarding Adults Alerts Received 2014/15 Q2

821

Safeguarding Alert judged to exceed the threshold and the alert is continued onto a Strategy Meeting

Page

25%

Safeguarding Adults Strategy Meetings Completed 2014/15 Q2

171

Strategy meeting concludes that abuse has taken place and an investigation is required to find the reasons behind this.

29%

Safeguarding Adults
Investigation Completed
2014/15 Q2

64

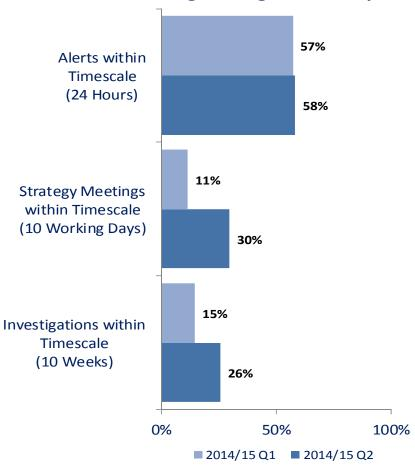
Alerts screened out as not meeting the Threshold

75%

Allegation is assessed to be unfounded, unsubstanciated or inconclusive

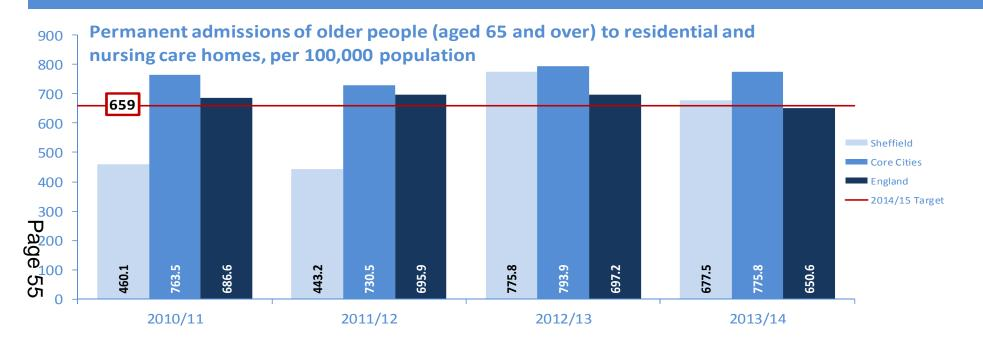
71%

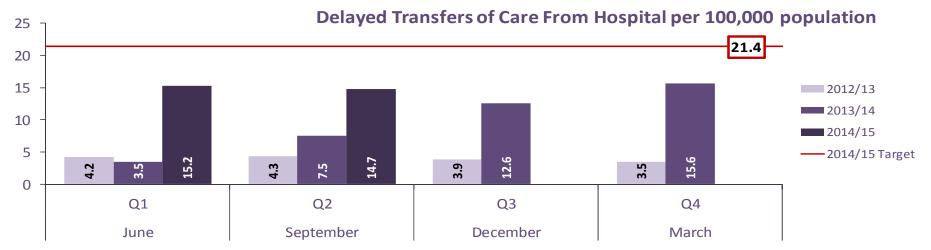
Proportion of Adults Safeguarding
Stages completed within the
timescales set by the Sheffield Adult
Safeguarding Partnership



Adult social care NHS policies and pathways

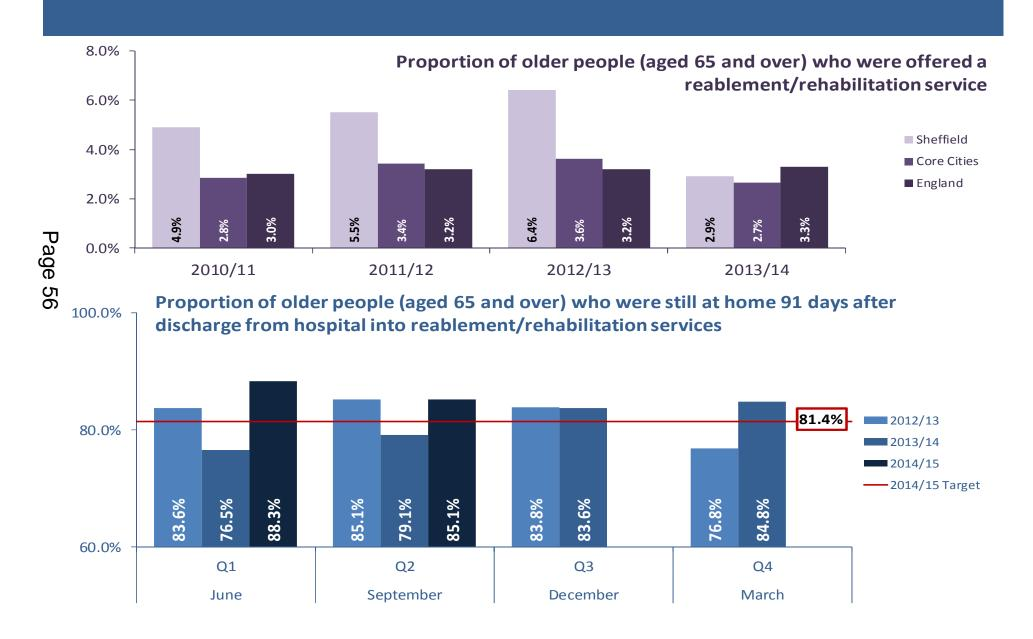
Permanent admissions to care homes were rising linked to changing care pathways and policies in the NHS, whilst delayed transfers of care seemed to be increasing.





Adult social care Reablement

We needed to do more to ensure the effectiveness of reablement services. What we have done...



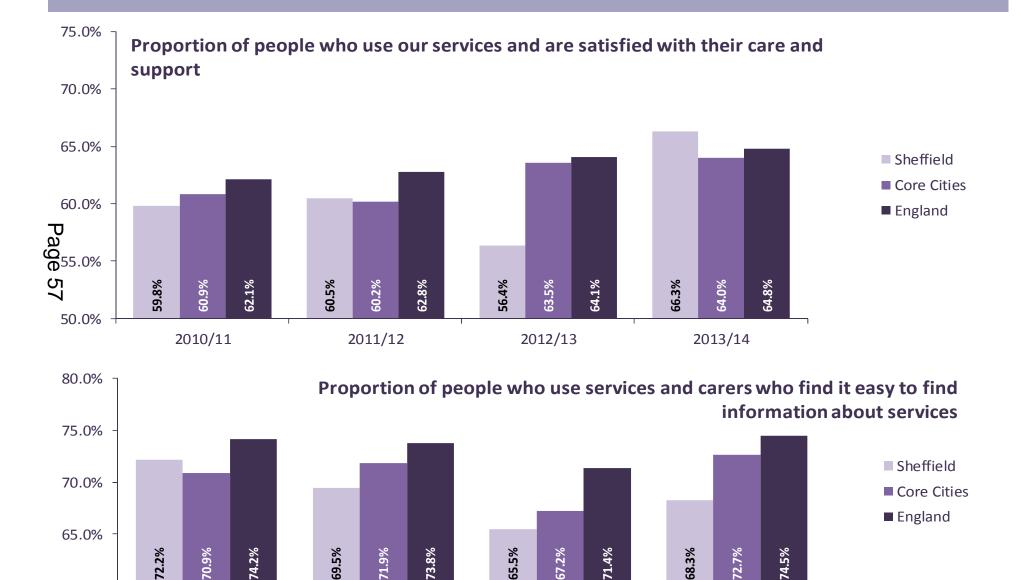
2013/14

Adult social care Other performance headlines

60.0%

2010/11

2011/12



2012/13

This page is intentionally left blank